

Naxos Music Library [NML] is the world's largest online classical music library, offering streaming access to an extensive collection of classical music. It features a wide range of both standard and rare repertoire, with new titles continuously added each month.

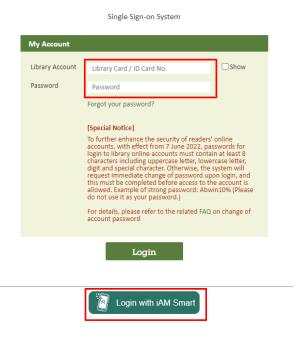
The library offers the complete Naxos and Marco Polo catalogues plus the complete catalogues or selected titles from numerous record labels, with more labels joining every month. Along with classical music, jazz, world, and pop/rock are also represented.

NML can be accessed from any computer, anywhere, anytime.

# ONLINE STREAMING AT WEB BROWSER

By logging into your **Hong Kong Public Libraries (HKPL) registered account**, you can enjoy to access e-database on your computer via https://www-naxosmusiclibrary-com.ezproxy.hkpl.gov.hk.

Step 1: Sign in by entering your **HKPL registered account number** and **password** or you can choose to log in via "iAM Smart" after binding your library account with "iAM Smart".



Step 2: The account will be shown as HKPL and other languages can be selected.



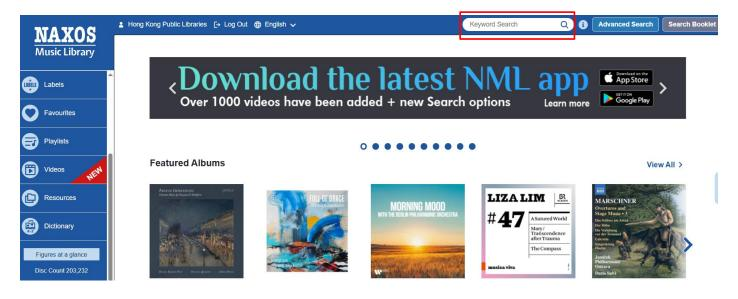


### 1. HOW TO SEARCH FOR E-DATABASE

### KEYWORD SEARCH

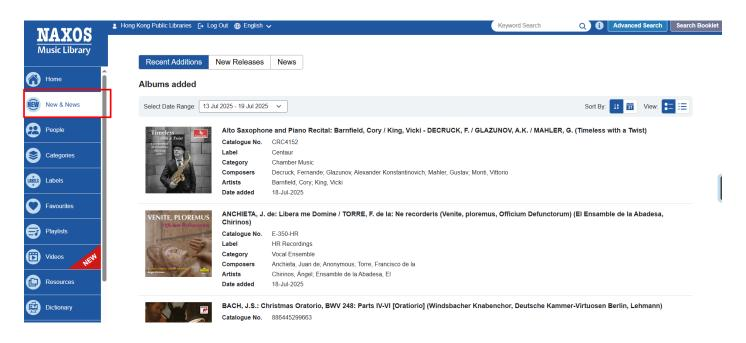
Step 1: Enter the keywords in the search box e.g. album, work title, name of artist, composer.

Step 2: Click "Q"



### **BROWSING SEARCH**

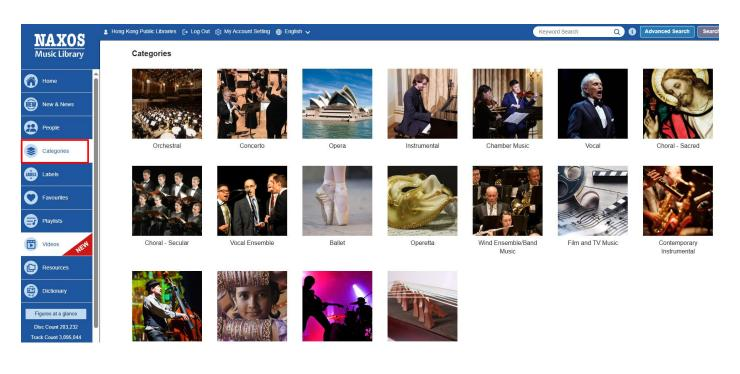
Step 1: Click "New & News", the titles and albums newly added are shown in "Recent Additions".

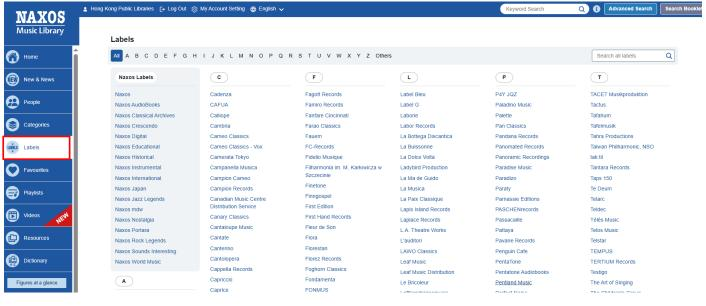




## **BROWSING SEARCH**

Step 2: Click "Category" or "Label" and browse an alphabetical listing of CDs by artist, composer or genre.

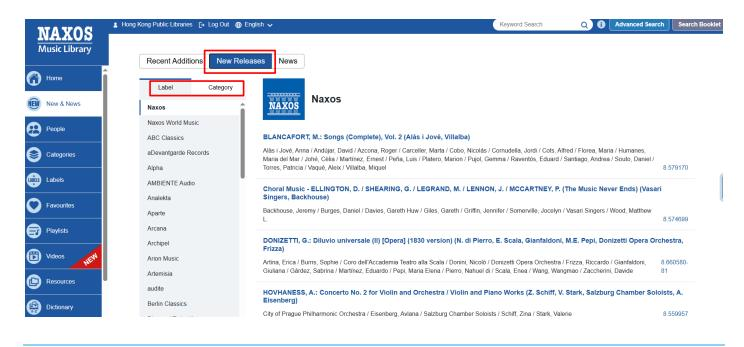






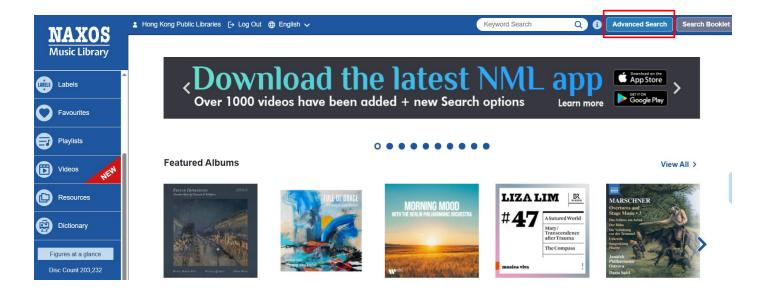
### **BROWSING SEARCH**

Step 2: Click "New Releases" and browse an alphabetical listing of CDs by "Category" or "Label".



### ADVANCED SEARCH

Step 1: Click "Advanced Search" at the right corner of the top.



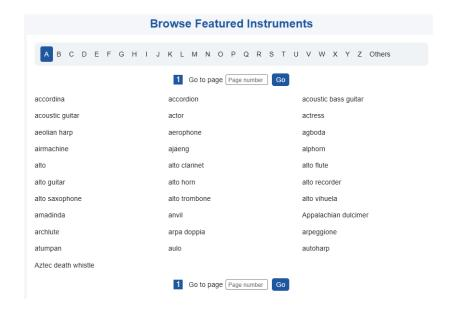


## ADVANCED SEARCH

Step 2: Enter keywords into the fields such as "Composer", "Featured Instrument" on the page and click "Search".

Advanced Search			
Composer (Surname first)		Category	
Enter composer (surname first)	Q	Enter category	Q
Arranger (Surname first)		Featured Instrument	
Enter arranger (surname first)	Q	Enter featured instrument	Q
Lyricist (Surname first)		Period	
Enter lyricist (surname first)	Q	Enter period	Q
Artist (Surname first)		Country / Territory	
Enter artist (surname first)	Q	Enter country/territory	Q
Performing Group (Choir, Ensemble, Orchestra)		Year Composed	
Enter performing group	Q	from Enter year to Enter year	
Label		Album Released Year Range	
Enter label	Q	from Enter year to Enter year	
Work Title		Specific Month and Year / Year Released	
Enter work title		Month V Year	~
Duration from 0 to 150 minutes	S		
•		•	
Sear	rch	Reset	

Step 3: The magnifying glass Q next to the box provides a drop-down alphabetical list of desired terms.



Step 4: Select the item you want and click "Search."



### 2. HOW TO MANAGE THE DETAILS PAGE

Step 1: A new window include Album Information, Booklet and CD cover will be shown when an item is selected after searching.

Home > Chandos > Chamber Music > Flute Recital: Friend, Lisa - FOSTER, S.C. / GRIFFES, C.T. / BEACH, A. / COPLAND, A. / PRICE, F.B. / BURTON, E. / UNGAR, J. (An American Affair)



Step 2: Click (i) to show work information.

Home > Chandos > Chamber Music > Flute Recital: Friend, Lisa - FOSTER, S.C. / GRIFFES, C.T. / BEACH, A. / COPLAND, A. / PRICE, F.B. / BURTON, E. / UNGAR, J. (An American Affair)





Step 3: Select the box next to the certain track or "Select All".

Step 4: Click " • " and a default player for music streaming will be shown.

Home > Chandos > Chamber Music > Flute Recital: Friend, Lisa - FOSTER, S.C. / GRIFFES, C.T. / BEACH, A. / COPLAND, A. / PRICE, F.B. / BURTON, E. / UNGAR, J. (An American Affair)



## 3. HOW TO MANAGE A PLAY QUEUE

Arrangers

Barrère, Georges / Brown, Carolyn /

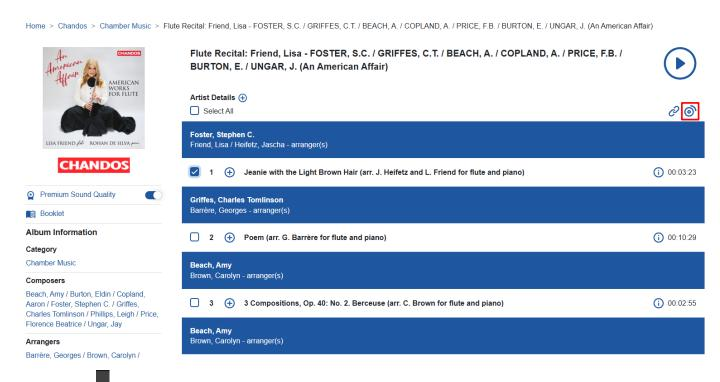
Step 1: Choose the music you want to listen, select the box next to the certain track or "Select All".

Brown, Carolyn - arranger(s)

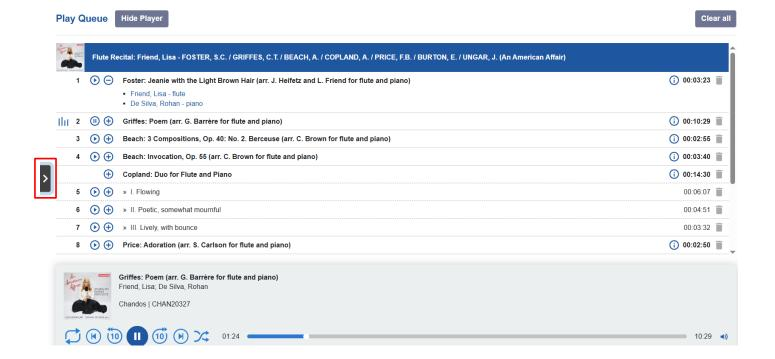




Step 2: Click "6" and a default play queue will be shown.



Step 3: Click " " at the left and back to details page, it is available to add others music on same play queue.



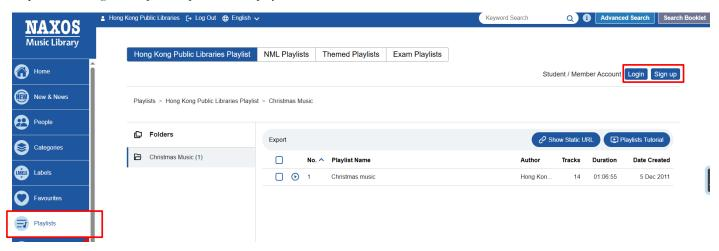


## 4. HOW TO CREATE A PLAYLIST ACCOUNT

To enjoy your own music library, library patrons can create a playlist account at Naxos Music Library.

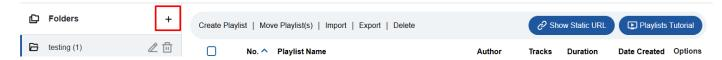
Step 1: Open "Playlists" page at the left, and then click "Sign up". Complete the registration process and activate the playlist account by clicking the link in the email sent to you.

Step 2: Click "Login" to open the personalized playlist account.



Step 3: Click " + " to create a folder on your playlist.

To move a playlist to another folder, or move position of a playlist within the same folder, simply drag and drop this icon



Step 4: Enter "Folder Name", "Author" or "Remarks", the folder also can be secured.

		0 / 60
English charac	ters, numbers and the follo	owing symbols ( ) [ ] : # only
Author		
		0 / 20
Remarks		

Step 5: The playlist can be created and edited. Selected tracks will be listed under the respective playlist folder.

To move a playlist to another folder, or move position of a playlist within the same folder, simply drag and drop this icon 👯

